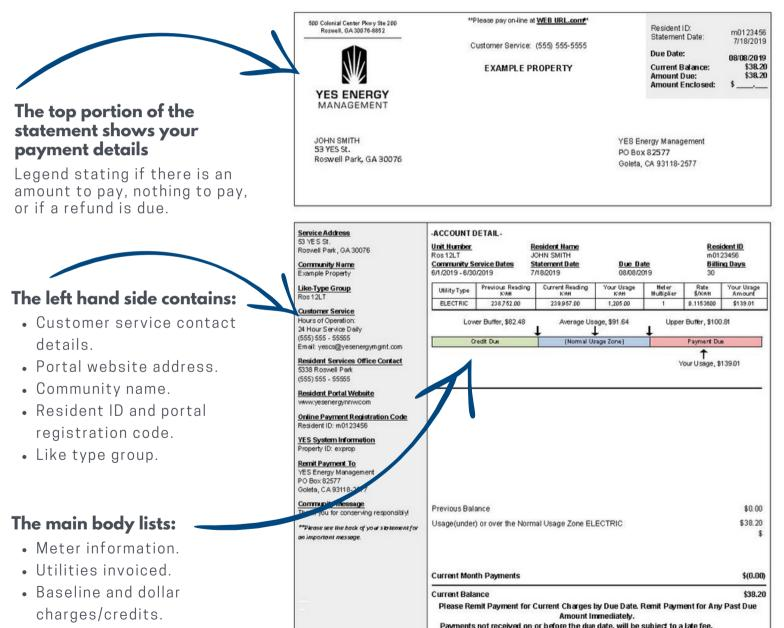
UNDERSTANDING YOUR BILL UTILITY BILLING TRANSITION TO YES



f 🗾 🖸 in 🗖 🖧 🏩

STATEMENT FRONT



• Rate information.

DOHUNT

HuntMilitaryCommunities.com

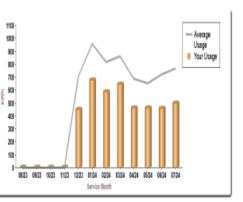
UNDERSTANDING YOUR BILL UTILITY BILLING TRANSITION TO YES

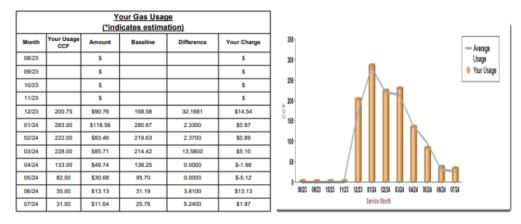


STATEMENT BACK (graph and usage table in detail)

**Rates listed include all applicable charges, fees, and rate discounts as determined by the local utility provider. If your usage is indicated as *EST, your actual usage could not be obtained and your usage has been estimated and adjusted to fall within the buffer of your LTG for this billing period.

Your Electric Usage (*indicates estimation)					
Month	Your Usage kWh	Amount	Baseline	Difference	Your Charge
08/23		\$			\$
09/23		\$			\$
10/23		\$			\$
11/23		\$			\$
12/23	448.94	\$46.71	703.83	0.0000	\$-26.52
01/24	675.00	\$72.34	957.42	0.0000	\$-30.27
02/24	582.00	\$62.66	815.83	0.0000	\$-25.18
03/24	643.00	\$69.08	860.83	0.0000	\$-23.40
04/24	458.00	\$48.09	686.67	0.0000	\$-24.01
05/24	457.00	\$47.93	651.52	0.0000	\$-20.41
06/24	453.00	\$46.97	720.95	0.0000	\$46.97
07/24	495.00	\$51.06	767.29	0.0000	\$-28.09





Your first YES billing statement will not show your 12-month consumption history. This will fill-in with each monthly billing statement you receive from YES.

12 months of your usage profile table:

- Utility Consumption
- Baseline: Including Buffers
- Dollar Charges

12 month graph:

• Residence Consumption Like Type Unit Baseline



HuntMilitaryCommunities.com

